PATHFINDER ONLINE HONOURS DRAMBORE ONLINE HONOURS CONTROLLINE HONO



ARTS, CRAFTS & HOBBIES


ASHLEY BLOOM


14/06/20




ABOUT ME

- I have Illustrated since I was a child
- > I Studied Illustration and Design
- ➤ I have worked as a freelance illustrator for many years, working on private commissions, book and magazine illustrations, and contributing to gallery exhibitions
- I also teach digital illustration classes
- The work that motivates me most though, is illustration that contributes to media ministries and evangelism







GETTING STARTED

1. DRAWING MEDIA

Make a list of some of the different types of medium you can use to draw.




1. DRAWING MEDIA

- Graphite Pencil
- Coloured Pencil
- Charcoal
- Chalk
- Pastel
- Pen / Ink
- Ballpoint Pen
- Digital Media (Tablet/ Stylus)




MIXED MEDIA DRAWINGS









2. CHIAROSCURO

What is Chiaroscuro and what effect does it have on drawing?




2. CHIAROSCURO

Chiaroscuro, in art, is the use of strong contrasts between light and dark, usually bold contrasts affecting a whole composition.



3. VALUE SCALE

Draw a value scale with at least ten different values.




TECHNIQUES

4.DIFFERENT SUBJECTS


Portraits Landscapes Still Life Abstract

4. DIFFERENT SUBJECTS


Portraits




Landscapes



Still Life




Abstract










Construction Lines





6. DRAW AN ANIMAL USING SIMPLE SHAPES

7. MAKE A FREEHAND SKETCH OF AN ANIMAL SHOWING, IN VALUES, THE DISTRIBUTION OF COLOUR.



PERSPECTIVE



8. TYPES OF PERSPECTIVE

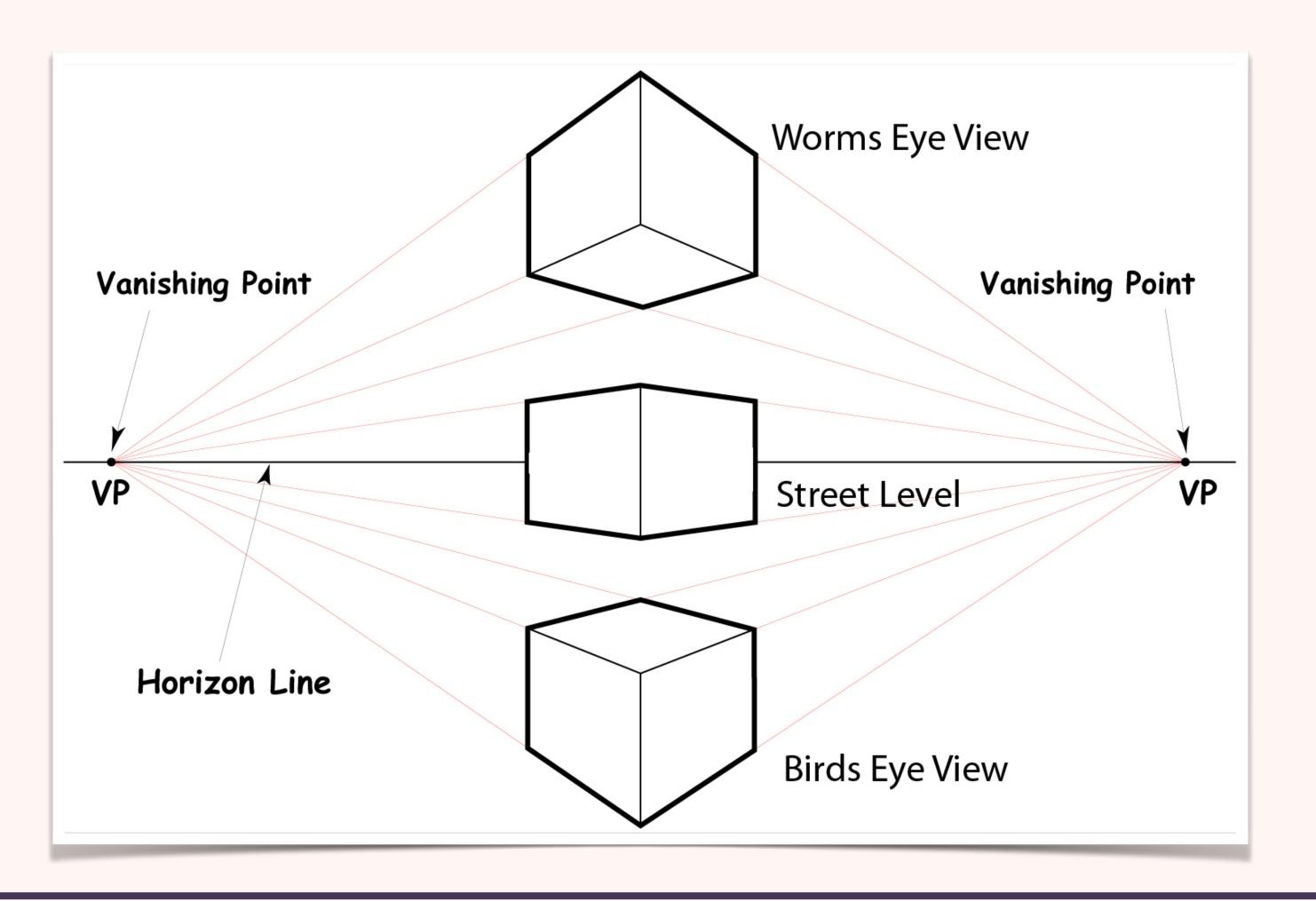
1 Point 2 Point 3 Point







9. HEIGHT




Worm's - Eye View (From below)


Eye Level (Same height)

Bird's - Eye View (From below)

10. DRAW A CYLINDRICAL OBJECT AND A RECTANGULAR OBJECT GROUPED TOGETHER A LITTLE BELOW THE EYE, SHOWING PROPER PERSPECTIVE, LIGHT AND SHADE.

LANDSCAPES





12.MAKE A DRAWING OF SOME LANDSCAPE NEAR YOUR HOME.

13. DRAW AND SHADE IN A STILL LIFE. MAKE IT PERSONAL AND INTERESTING. ADD PERSONAL TOUCHES AND OBJECTS THAT YOU ARE EXCITED ABOUT. THIS WILL MAKE YOUR ARTWORK MORE FUN AND EASIER FOR YOU TO FINISH.

"BY THE WORD OF THE LORD THE HEAVENS WERE MADE, AND ALL THE HOST OF THEM BY THE BREATH OF HIS MOUTH."

PSALM 33:6 (NKJV)





ARTS, CRAFTS & HOBBIES

ASHLEY BLOOM

14/06/20